IMPROVING DECISION-MAKING FOR THE ENERGY TRANSITION

Guidance for using Strategic Environmental Assessment

CHAPTER 11

GREEN HYDROGEN AND AMMONIA



Compiled by: Barry Dalal-Clayton Miles Scott-Brown

> July 2024 Version 1



Links to the <u>complete guidance document</u> and to <u>individual chapters</u> are also available.

CHAPTER 11

GREEN HYDROGEN AND AMMONIA

Put simply, *green hydrogen* is produced by splitting water into hydrogen and oxygen using renewable energy. *Green ammonia* is made from green hydrogen with the process powered by renewable energy as well. The production of green hydrogen and ammonia has both positive and negative environmental and social impacts.

Green hydrogen (see Table 11.1) is seen as a major carrier of GHG free energy in the global transition to sustainable energy and net zero emissions. Momentum is growing to rapidly expand green hydrogen production to meet IPCCC GHG reduction targets. It is emerging as an option for storing energy (see also Chapter 13 for other energy storage options) from renewables with hydrogen-based fuels potentially being transported over long distances – from regions with abundant energy resources, to energy-hungry areas thousands of kilometres away.

Green ammonia, in liquid form, sourced from green hydrogen, is considered along with green hydrogen because of its current and potential role in transporting hydrogen over long distances, offering a number of advantages as a safer fuel transport medium. Ammonia is also a valued agricultural and industrial product.

Green hydrogen featured in a number of emissions reduction pledges at the UN Climate Conference, COP26, as a means to decarbonise heavy industry and its applicability as a fuel for long haul freight, shipping and aviation. Governments and industry have both acknowledged green hydrogen as an important pillar of a net zero economy.¹

The 'Green Hydrogen Catapult', a United Nations initiative to bring down the cost of green hydrogen, announced that it is almost doubling its goal for green electrolysers from 25 GW set in 2020, to 45 GW by 2027. The European Commission has adopted a set of legislative proposals to decarbonise the EU gas market and to ensure energy security for all European citizens by facilitating the uptake of renewable and low carbon gases, including hydrogen. The United Arab Emirates' new hydrogen strategy aims to hold a quarter of the global low-carbon hydrogen market by 2030 and, recently, Japan announced that it will invest \$3.4 billion from its green innovation fund to accelerate research and development and promotion of hydrogen use over the next 10 years.²

It is predicted that green or low-carbon hydrogen will become cost-competitive by 2040, given increased scale and lower costs of renewables, along with higher costs for producing brown, grey and blue hydrogen.³ White hydrogen is naturally occurring hydrogen found within the earth's crust⁴.

The production of green ammonia is promoted as an additional option in the transition to net-zero carbon dioxide emissions. Its' uses in this regard include:

- Energy storage ammonia is easily stored in bulk as a liquid at modest pressures (10-15 bar) or refrigerated to -33°C. This makes it an ideal chemical store for renewable energy.
 There is an existing distribution network, in which ammonia is stored in large, refrigerated tanks and transported around the world by pipes, road tankers and ships.
- **Zero-carbon fuel** ammonia can be burnt in an engine or used in a fuel cell to produce electricity. The maritime industry is examining the potential of ammonia to replace fuel oil in marine engines. However, combustion of ammonia can release harmful nitrogen oxides and

¹ What is green hydrogen? An expert explains its benefits | World Economic Forum (weforum.org)

² Japan Sets Aside \$3.4B for Hydrogen R&D (oedigital.com)

³ Hydrogen production costs to 2040: Is a tipping point on the horizon? | Wood Mackenzie; and IRENA (2020) Global Renewables Outlook: Energy transformation 2050. (Global Renewables Outlook: Energy transformation 2050 (irena.org)

⁴ What Is White Hydrogen and How Can It Help Us Save the World? (businessinsider.com)

nitrous oxides and these emissions must be eliminated before this can be adopted as a viable replacement fuel.

• **Hydrogen carrier** – there are applications where hydrogen gas is used (e.g. in PEM⁵ fuel cells). However, hydrogen is difficult and expensive to store in bulk (needing cryogenic tanks or high-pressure cylinders). As a liquid, ammonia is easier and cheaper to store and transport, and it can be "cracked" and purified to give hydrogen gas when required. However, there are significant conversion losses in the transformation process.

11.1 EXISTING SEA GUIDANCE/GUIDELINES FOR THE PRODUCTUION OF GREEN HYDROGEN AND AMMONIA

An international survey of existing SEA guidelines conducted for the IAIA was unable to identify any guidelines specifically focused on infrastructure specifically associated with the production of green hydrogen or ammonia.

11.2 TECHNOLOGIES FOR THE PRODUCTION OF GREEN HYDROGEN AND AMMONIA

Power-to-X, also known as P2X or PtX, refers to a bundle of pathways for the conversion, storage and reconversion of electric power, especially that generated by renewable energy. It is an "umbrella" term, where X can be heat or chemicals including hydrogen, syngas, synthetic fuels and many more.⁶

Hydrogen can be produced using various technologies and various terms are in use reflecting the technology used, e.g., 'brown' grey', 'blue' and 'green' (Table 11.1), and sometimes even 'pink', 'yellow' 'white' or 'turquoise'.

Table 11.1: Main types of hydrogen

Hydrogen type	Manufacturing process	
Brown hydrogen	Created through coal gasification.	
Grey hydrogen	Produced from natural gas but generates carbon dioxide waste. Producing and piping natural gas is a major source of climate-warming methane leaks.	
Blue hydrogen	Captures and stores the carbon dioxide produced in the creation of brown or grey hydrogen.	
Green hydrogen	 Involves the use of an electrolyser - a device that uses electricity and water and has an anode and a cathode separated by an electrolyte (see Box 11.1). Heat is generated as by-product of the process. The process is energy intensive and, where possible, that energy is derived from renewables. There are no greenhouse gas emissions, unlike other methods that use natural gas and steam. Electrolysis can also help to balance the electricity grid by adjusting the demand for electricity. A new generation of polymer electrolyte membrane (PEM) electrolysers are being developed and used that are more efficient and less material-intensive compared to the more mature alkaline electrolysers. 	

⁵ Polymer electrolyte membrane, or proton-exchange membrane - a semipermeable membrane generally made from ionomers and designed to conduct protons while acting as an electronic insulator and reactant barrier, e.g. to oxygen and hydrogen gas

⁶⁶ Power-to-X: Lighting the Path to a Net-Zero-Emission Future | ACS Sustainable Chemistry & Engineering

11.2.1 Green hydrogen

Initiatives potentially included in the green hydrogen value chain are very diverse and may include, for example:

- Greenfield integrated developments, potentially including renewables farms, transmission lines, electrolysers, conversion units to ammonia/methanol and shipping facilities;
- Large- or medium-size brownfield developments in existing industrial areas, most often where green hydrogen (and eventually the by-product, oxygen) is utilized in existing units for power generation, or steel, or ammonia/fertilizer production;
- Medium-/small-size projects or distributed projects to produce hydrogen for mobility; and
- Projects that include hydrogen transmission pipelines or distribution systems.

The role of electrolysis⁷ in green hydrogen production

Electrolysis is an especially appealing option for the production of hydrogen from renewable energy sources such as wind and solar. The process of splitting water into hydrogen and oxygen in an electrolyser is shown in Figure 11.1.

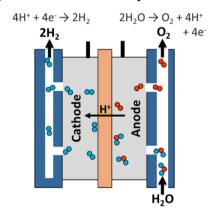


Figure 11.1: The Electrolysis Process

Three types of electrolysers are available:

- Alkaline electrolysers where the electrolyte is a liquid alkaline solution of sodium or potassium;
- Polymer electrolyte membrane electrolysers where the electrolyte is a solid specialty plastic material; and
- Solid oxide electrolysers where the electrolyte is a solid ceramic material.

The differing levels of the electrolysis process are shown in Box 11.1 and Figure 11.2.

⁷ U.S. Department of Energy Hydrogen and Fuel Cell Technologies Office Accessed 28 November 2023

Box 11.1: Electrolyser levels

An electrolyser consists of three different levels (see Figure 11.2):

- **The cell** the core of the electrolyser where the electrochemical process occurs. At the electrode, water is split into oxygen and hydrogen, with ions (typically H+ or OH-) crossing through a liquid or solid membrane electrolyte. The membrane or diaphragm between both electrodes is also responsible for keeping the produced gases (i.e., hydrogen and oxygen) separate and avoiding their mixture.
- **The stack** includes multiple cells connected in series and related frames (providing mechanical support) and ancillary items.
- **The system** (or balance of plant) goes beyond the stack to include equipment for processing hydrogen, treating water supplied to the electrolyser, and auxiliary activities.

SYSTEM LEVEL To compressor and storage Deoxo Dryer Gas separator Electrolyser stack Gas separator. Feed water Rectifier Transformer 0 STACK LEVEL Mainfold frame and sealing diminiminiminimini 02 H₂O H₂0 0 CELL LEVEL coated with Catalysts Iridium Platimum Anode Electrode BP PTL Membrane Cathode Electrode

Figure 11.2: The green hydrogen process (Source: Signoria and Barlettani, 2023

11.2.2 Ammonia

About 70% of ammonia is used for fertilisers, while the remainder is used for various industrial applications such as plastics, explosives and synthetic fibres.8

The process of making most of the ammonia consumed in the world is currently not a "green" process. It is most commonly made from methane, water and air, using steam methane reforming (SMR) (to produce the hydrogen) and the Haber-Bosch process. 9 Approximately 90% of the carbon dioxide produced is from the SMR process. This process consumes a large amount of energy and produces around 1.8% of global carbon dioxide emissions. 10

One way of making green ammonia is by using hydrogen from water electrolysis and nitrogen separated from the air. These are then fed into the Haber-Bosch process, all powered by sustainable electricity.

11.3 GLOBAL PRODUCTION OF HYDROGEN AND AMMONIA, AND STORAGE

11.3.1 Hydrogen

Global hydrogen use reached 95 Mt in 2022, a nearly 3% increase from 2021. Use has grown in all major consuming regions, with the exception of Europe. 11 Both greenfield and brownfield initiatives are under development, with different implications in terms of their potential environmental and social aspects. Huge greenfield developments may change the socio-economic characteristics of a vast area; while other projects, such as those related to initiatives for distributed hydrogen production for mobility, have a completely different socio-economic pattern.¹¹

The Global Hydrogen Review (2023) is an ongoing annual publication by the International Energy Agency to track progress in hydrogen production and demand, as well as in other critical areas such as policy, regulation, investments, innovation, and infrastructure development. Key points of the review are set out in Box 11.2.

Box 11.2: Key points from the Global Hydrogen Review, 202312

Low-emission hydrogen production can grow massively by 2030 but cost challenges are hampering deployment

- The number of announced projects for low-emission hydrogen production is rapidly expanding.
- After a slow start. China has taken the lead on electrolyser deployment.
- Equipment and financial costs are increasing, putting projects at risk and reducing the impact of government support for deployment.
- Governments have started to make funding available to support the first large-scale projects. but slow implementation of support schemes is delaying investment decisions.
- Electrolyser manufacturers have announced ambitious expansion plans.

Efforts to stimulate low-emission hydrogen demand are lagging behind what is needed to meet climate ambitions

Hydrogen demand reached a historical high in 2022, but it remains concentrated in traditional applications.

⁸ Executive Summary - Ammonia Technology Roadmap - Analysis - IEA

⁹ The process converts atmospheric nitrogen (N₂) to ammonia (NH₃) by a reaction with hydrogen (H₂) using a metal catalyst under high temperatures and pressures.

¹⁰ Power-to-X: Lighting the Path to a Net-Zero-Emission Future | ACS Sustainable Chemistry & Engineering

¹¹ Signoria and Barlettani, 2023

¹² GlobalHydrogenReview2023.pdf (iea.blob.core.windows.net)

- Measures to stimulate low-emission hydrogen use have only recently started to attract policy attention and are still not sufficient to meet climate ambitions.
- The private sector has started moving to adopt low-emission hydrogen through off-take agreements, but efforts remain at very small scale.
- International co-operation initiatives can help to aggregate demand for low emission hydrogen, but demand signals from these initiatives are unclear.
- Scaling up low-emission hydrogen use is also key to enabling the nascent hydrogen trade.

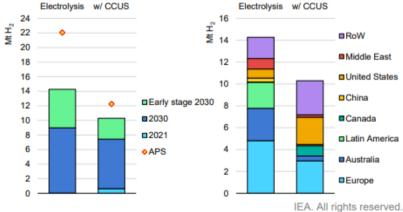
Transforming momentum around hydrogen into deployment remains a struggle

- Political momentum behind low-emission hydrogen remains strong but deployment is not taking off
- Regulation and certification remain key barriers to adoption, but strong international cooperation can be crucial to finding solutions.
- Governments need stronger policy action on multiple fronts to tap into the opportunity that lowemission hydrogen offers.

Figure 11.3 shows low-emission hydrogen production data for 2020 and a projection for 2030.

Figure 11.3: Low-emission hydrogen production, 2020 and 2030 Source: IEA (2022c) Low-emission hydrogen production, 2020 and 2030

Fossil fuels Fossil fuels w/ CCUS Electrolysis w/ CCUS Electrolysis 24 16 22



Notes: RoW = rest of world; APS = Announced Pledges Scenario. In the left figure, the blue columns for 2020 and 2030 refer to projects at advanced planning stages. The right figure includes both projects at advanced planning and early planning stages. Only projects with a disclosed start year for operation are included. Source: IEA, Hydrogen Projects Database (2022).

11.3.1 Ammonia

The biggest producer of ammonia in 2022 was China, followed by Russia and the USA (see Table 11.2). Almost all of this production is from natural gas sources.

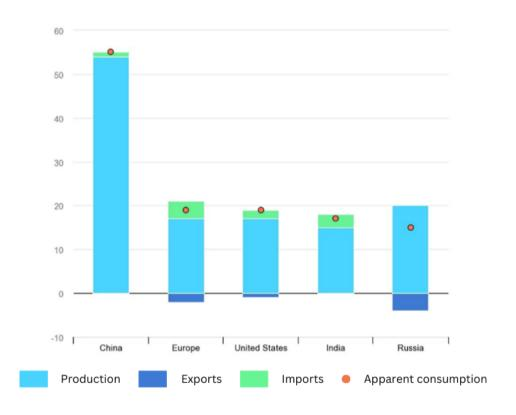
Production, consumption and trade statistics for ammonia for 2022 are shown in Figure 11.4.

Table 11.2: Ammonia production worldwide in 2022, by country

(Source: Global ammonia production by country 2022 | Statista)

Country	Production (1000	Country	Production (1000
	metric tonnes)		metric tonnes)
China	42,000	Qatar	3,300
Russia	16,000	Algeria	2,600
USA	13,000	Poland	2,100
Other countries	13,000	Germany	2,000
India	12,000	Netherlands	2,000
Indonesia	6,000	Ukraine	2,000
Saudi Arabia	4,300	Oman	1,700
Trinidad & Tobago	4,200	Australia	1,700
Egypt	4,000	Malaysia	1,400
Iran	4,000	Vietnam	1,200
Canada	3,800	Nigeria	1,100
Pakistan	3,400	Uzbekistan	1,100

Figure 11.4: Production, consumption and trade of ammonia in selected countries and regions, 2020 (Source: IEA: Production, consumption and trade of ammonia in selected countries and regions, 2020 – Charts – Data & Statistics - IEA)



According to IEA, existing and announced projects totalling nearly 8 Mt of near-zero-emission ammonia production capacity are scheduled to come online by 2030, equivalent to 3% of total capacity in 2020. 13

It is reported that, in 2026, South Africa will start operations a large green ammonia plant at Mandela Bay in the Eastern Cape at a cost of US\$4.6 billion and creating at least 20,000 jobs. 14 It will be

¹³ Executive Summary - Ammonia Technology Roadmap - Analysis - IEA

¹⁴ South Africa is building the world's biggest green ammonia plant for \$4.6 billion | CNN

powered by a nearby solar farm extending over thousands of hectares and will get its water — of which vast amounts are needed to make ammonia — from a local table salt factory that desalinates seawater. The NEOM Green Hydrogen Company of Saudi Arabia is building the world's largest green hydrogen plant to produce green ammonia at scale in 2026. The project has a total value of USD8.4 billion and will integrate 4 GW of solar and wind energy to produce 600 tonnes of green ammonia by the end of 2026. An exclusive 30-year off-take agreement of all the produced green ammonia has been secured.¹⁵

Many large hydrogen and ammonia projects are being delayed due to challenges in their commercial viability.

11.3.2 Storage of hydrogen

Hydrogen can be stored in steel or composite tanks, or in underground geological formations. Tanks of various sizes and pressures are already used in the industry. Underground storage is possible in different types of reservoirs, but the most feasible are salt caverns which are also used for natural gas storage. Underground storage is more suited to large volumes and long timeframes (weeks to seasons).

However, storing hydrogen is not easy and leakage may occur. It is "corrosive" and, due to its small molecule size, it is more prone to leakage. Hydrogen affects the electrochemical kinetics of the metal, which subsequently lead to pitting and accelerate the rate of intergranular corrosion. The interaction of hydrogen and stress can significantly escalate the stress corrosion cracking susceptibility of steel, especially in the welded joints.¹⁶

Hydrogen leakage is thus an important consideration in the context of climate change. Though hydrogen molecules do not directly trap heat, they have an indirect global warming effect by extending the lifetime of other GHGs. Certain GHGs (e.g., methane and ozone) are gradually neutralized by reacting with hydroxide radicals (OH) in the atmosphere. When hydrogen gas is released to the atmosphere, it reacts with OH radicals, depleting atmospheric OH levels and delaying the neutralization of GHGs. This effectively increases the lifetime of these GHGs in the atmosphere. A recent study modelled continuous emissions of hydrogen and estimated that, over a 10-year period, hydrogen has an approximately 100 times stronger warming effect than carbon dioxide (CO₂)¹⁷.

The relationships between green hydrogen production, conversion and end uses are shown in Figure 11.5.

¹⁵ <u>NEOM Green Hydrogen Company completes financial close at a total investment value of USD 8.4 billion in the world's largest carbon-free green hydrogen plant</u>

¹⁶ Li *et al.*, 2021).

¹⁷ https://www.energypolicy.columbia.edu/wp-content/uploads/2022/07/HydrogenLeakageRegulations_CGEP_Commentary_063022.pdf

TRANSPORT END USE PRODUCTION TRANSFORMATION INDUSTRY Steel industry Renewable Chemical industry energy Refineries NO TRANSFORMATION Flectrolysis H, Shipping Shipping Aviation Trucks Cars TRANSFORMATION Pipeline Rail Trucks Synthetic Sustainable (CO2) Buses CO₂ capture **HEATING** Storage ammonia POWER GENERATION Source: IRENA. * The term synthetic fuels refers here to a range of hydrogen-based fuels produced through chemical processes with a carbon source (CO and CO₂ captured from emission streams, biogenic sources or directly from the air). They include methanol, jet fuels, methane and other hydrocarbons. The main advantage of these fuels is that they can be used to replace their fossil fuel-based counterparts and in many cases be used as direct replacements – that is, as drop-in fuels. Synthetic fuels produce carbon emissions when combusted, but if their production process consumes the same amount of CO2, in principle it allows them to have net-zero carbon emissions.

Figure 11.5: Green hydrogen production, conversion, and end uses across the energy system (Source: IRENA 2020)

11.4 ENVIRONMENTAL AND SOCIO-ECONOMIC ISSUES ASSOCIATED WITH PRODUCING GREEN HYDROGEN AND AMMONIA

The production of green hydrogen, and green ammonia in turn, is based on the use of large amounts of electricity derived from renewable sources. Most often, it is assumed that this will come from wind and solar power. The environmental and socio-economic impacts of wind and solar power are discussed elsewhere in Chapters 6 and 7, respectively. But the generation, storage and transport of green hydrogen and ammonia will also result in direct and indirect environmental and socio-economic impacts (Table 11.3). The environmental impacts of other forms of hydrogen are not discussed.

Table 11.3. Environmental and socio-economic risks associated with green hydrogen and ammonia
(Sources: Hurwitz et al, 2023; Signoria and Barlettani, 2023)

Issue	Green hydrogen	Green ammonia			
Environmental					
Transport-related	Transportation of hydrogen and ammonia by trucks or ships (including to				
issues	homeowners) adds emissions of pollutants	1			
Water	 Large amounts of water are needed to produce hydrogen (approximately 9L per 1 kg of hydrogen). This has the potential to make water (a critical requirement in production) scarce – especially to local communities and particularly where it is already limited – exacerbating water shortages, causing conflicts with food production and threatening lives and livelihoods. 	Ammonia and methanol generate waste and production often involves the use of catalysts and other chemicals that can be toxic or harmful to the environment, potentially contaminating water sources and soils during production and transportation, if not handled properly. In case of continuous discharge or leaks into water bodies,			
	• The use of deionized water produced by desalination plants may reduce freshwater demand, but it generates a need to discharge brine into water sources and soils (see Box 14.3). This increases the salinity and density of the receiving water, which may lead to higher water stratification and reduced oxygen exchange in the water column. Desalination also requires significant amounts of energy which will have to be generated by renewable sources.	this may represent an immediate danger to aquatic life, with subsequent impacts on the livelihood of communities depending on it.			
	 Offshore wind hydrogen production using electrolysers also affects ocean salinity with potential adverse impacts on pelagic and other marine species and ocean currents. Electrolysers and desalination systems also require significant amounts of energy which will have to be generated by renewable sources. 				
	 Eutrophication due to phosphate enrichment if polyphosphates and organic cleaning solutions are added to the brine (if desalination occurs). Discoloration of receiving waters, due to high concentration of ferric substances, also with high- suspended and turbidity. 				
	solids and turbidity. Increased salinity can impact on the				
	 composition and distribution of biota. Biodiversity can be affected by impacts to water resources, (whether 				
	freshwater or seawater) receiving brine discharge from desalination plants - particularly if dilution (e.g., using a diffuser) is inadequate.				
Land use/land cover change	This could lead to the conversion of natu	Large amounts of land required for associated wind or solar energy generation, This could lead to the <i>conversion of natural habitats or agricultural land</i> , which could have negative impacts on biodiversity, ecosystem services and food			
	 security. Such changes can lead to <i>deforestation</i>, <i>fragmentation</i>, invasive alien species, ov 				
	nutrient loading, and pollution.				
	 This may involve loss of natural buffer areas such as wetlands, mangroves, and upland forests that mitigate the effects of natural hazards such as flooding, 				

Issue	Green hydrogen Green ammonia			
	landslides, and fire; these may result in increased vulnerability and community			
	safety-related and health-related risks and impacts.			
	 Production plants and associated infrastructure (e.g. transport pipelines, 			
	transmission lines, port facilities, access roads) will also involve land use change			
	with similar impacts. This will also result in increased human access to less			
	developed areas.			
	The presence of hydrogen related infrastructure may also cause visual and another impacts.			
Waste	aesthetic impacts.			
vvasic	 General waste, sludge and wastewater from (fresh) water purification for electrolysis requires careful management to avoid pollution of water courses and 			
	groundwater. The quantity of sludge will depend on the level of contaminants			
	originally present in the raw water, and on the purity of water required by the			
	specific electrolysis process adopted.			
	Electric and electronic waste and hazardous substances as a result of the			
	decommissioning of electrolysers and plants.			
	Risk of <i>abandonment</i> of the facilities at the end of their lives (probably 20-			
	30 years).			
Pollution	Emissions from trucks during construction phase			
Socio-economic Transport aggidents	Disk of posidents (on roads and at startland sites			
Transport accidents Occupational health	Risk of <i>accidents</i> (on roads and at start/end sites.			
and safety	Hydrogen is <i>highly flammable</i> . If not handled properly it can peed a			
and saidty	handled properly, it can pose a significant risk to workers' safety during			
	production, transportation, and storage			
	(explosions and fires).			
	Production process involves the			
	operation of complex and potentially			
	dangerous <i>high-pressure equipment</i>			
	(containers and pipelines) and the			
	handling of <i>hazardous chemical</i> s,			
	which can lead to accidents and injuries.			
	Workers may also be exposed to			
	intense electromagnetic fields within			
	the electrolyser building, to <i>toxins</i> (including methanol and ammonia) in			
	conversion and storage units, and to			
	cold surfaces in cryogenic storage			
	units.			
Labour risks and	Risk of poor/unacceptable working			
working	conditions (including lack of training or			
	protective equipment) at production sites			
conditions	and associated infrastructure.			
	Catalyzers involves the use of rare earth			
	elements such as iridium, which can			
	present labour risks in the primary			
	supply chain if not sourced responsibly			
	- including the risk of forced and child			
اسطار سر مطالب سا	labour.			
Influx of workers	An influx of workers, both unskilled and skilled, is likely, particularly during the construction phase. Impacts include:			
	Induced pressure on land, natural resources, and availability and price			
	of goods and services at the local level as the influx of newcomers in the			
	area will likely increase demand for food, fuel, housing, and land. Such			
	pressure may exert greatest impact on the most vulnerable in the location, as well			
	as on those communities whose livelihoods are highly or even exclusively			
	 resource-based, in particular those depending on subsistence agriculture. A influx of labour from outside may stretch beyond capacity the local level's social service infrastructure due to increased demand in housing services, schools, and health care, as well as generating additional pressure on waste management, sanitation, water, power, and transportation services. 			
	Labour influx may cause communities to experience significant boosts to the local economy associated with the start of projects followed by sharp.			
	the local economy associated with the start of projects, followed by sharp declines once construction works have concluded.			
	decimes once construction works have concluded.			

Issue	Green hydrogen	Green ammonia		
		reats to the health and safety of local		
	 communities, provoking higher rates of violence, injuries, alcohol and drug consumption, and communicable diseases (including sexually transmitted diseases) in the local population. Conflicts between local community members and workers from outside the 			
	demand and pressure on natural res	o employment opportunities, wages, and sources. ers may lead to an increase of <i>gender-based</i>		
Job opportunities		Potential for significant <i>new jobs</i> but this will need to be balanced by the requirements of training of workers in new renewable energy technologies.		
Associated livelihood opportunities	infrastructure (eg shops, stalls).Potential to return electricity and des	Potential for new livelihoods servicing production plants and associated infrastructure (eg shops, stalls). Potential to return electricity and desalinated water to communities in areas where		
Improved local services		water and electricity access are problematic Potential for developers to invest in/provide <i>new and improved local services</i> (e.g. schools, clinics, bus services)		
Cultural heritage	There is a risk that <i>cultural, religion</i> disturbed or destroyed as a result of	us and archaeological sites may be f developing hydrogen production sites or to such sites may be restricted or denied.		
Land rights	undermine, restrict or limit local cor	nd for plants and associated infrastructure will mmunity rights to access particular areas of d to ownership conflicts – particularly as		
Gender issues				
	 Women may be discriminated against or subject to sexual harassment of in the workplace, due to gender and/or sexual identity and orientation. 			
	taking into consideration that land a of inequalities rooted in all dimension	nay affect women disproportionately , also cquisition processes occur within a framework ns of land rights: i.e., ownership, management, rticular those associated with agricultural lands.		
	A large influx of external male worker violence against women and young	ers may lead to an increase of gender-based girls, particularly in socio-economic settings fferentiation in terms of power and norms.		
	(particularly in indigenous communit of lack of access to safe water for Without safe access at home and/or harder for women and girls to lead s			
	of and/or underrepresented within stakeholder engagement. Conversel women owned and operated renewa			
Indigenous communities	the above socio-economic issues. H	arly and disproportionately affected by many of dowever, opportunities may arise for companies producing green hydrogen and		
Economic	New green hydrogen and ammonia a country and to the local economy.	development will provide an economic boost to		

Many of the socio-economic impacts above are not exclusive to green hydrogen projects but typically arise in the construction phase of large infrastructure projects.

-

¹⁸ Women of Renewable Industries and Sustainable Energy WRISE - WRISE (wrisenergy.org)

Box 11.3: Options for managing brine from desalination for hydrogen production

- Deep well injection;
- Evaporation ponds;
- Discharge into surface water bodies;
- Disposal into municipal sewers;
- Concentration into solid salts (e.g., salt harvesting and on-site generation of sodium hypochlorite):
- Irrigation of plants tolerant to high salinity;
- Reusing the brine;
- Zero liquid discharge;
- Aquaculture;
- Application in soils.

Potential impact can be minimized and regulated by treatment and recycling technologies, by limiting concentration values of brine at the discharge point, as well as by imposing concentration values within a prescribed circular mixing zone in coastal waters via outfall design.

The increase in salinity or temperature, or the reduction in dissolved oxygen, in the water bodies receiving brine discharge from electrolysers or cooling systems can be modelled with available software tools. ¹⁹ The selection of the most appropriate models will depend on various factors:

- Complexity of shoreline topography;
- Presence of streams within receiving bodies;
- Possibility of water recirculation (for example, within bays with strong tidal streams), withpollutant accumulation;
- Sensitivity of local ecosystems to average and/or peak pollutant concentrations;
- Discharge geometry (along the shoreline, under water level, single or multiple discharge, etc.);
- Distance to discharge point at which the respect of a limit is requested (point of compliance).

Source: Signoria and Barlettan (2023).

¹⁹ The US Environmental Protection Agency (EPA) maintains and updates a specific page (currently available at https://www.epa.gov/ceam/surface-water-models- assess-exposures) with a list of commercial software and freeware tools, with recommendations for their use in different situations.